

Fronius IG Plus

The next generation grid-connected PV inverter








The first complete inverter solution. Reliable, Proven, Smart.

An outstanding addition to the family: The next generation Fronius IG Plus inverter builds on a successful model with multiple enhancements, including maximum power harvest, a built-in six circuit string combiner, integrated, lockable DC Disconnect, significantly improved efficiency, and unbeatable reliability. New, larger power stages expand the proven Fronius IG family from 2 to 12 kW in a single inverter.





Fronius IG Plus 3.0 UNI - 3.8 UNI The smallest size inverter in the Fronius IG Plus family. Available in 3.0 and 3.8 kW. Best suited for smaller solar applications, e.g. residential and smaller commercial applications.



Fronius IG Plus 5.0 UNI - 7.5 UNI
This two power stage inverter is
available in 5.0, 6.0 and 7.5 kW and
is field programmable to 208, 240 or
277 volts. Best suited for residential
and smaller commercial applications.



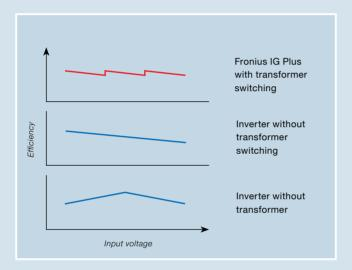
Fronius IG Plus 10.0 UNI - 11.4 UNI Fronius IG Plus 11.4-3 Delta and Fronius IG Plus 12.0-3 WYE277 This three power stage inverter is available in

10.0, 11.4 and 12.0 kW. Best suited for large residential and commercial applications.

Maximum Earnings Security

Get the most power out of every ray of sunlight. This is achieved through a complex interaction of different factors:

Three efficiency peaks. Greater power harvest for every system size: The unique automatic transformer switching function of the Fronius IG Plus enables not one, but three equal efficiency peaks. The result: Consistently high efficiency over a wide input voltage range. In comparison: The efficiency of inverters without transformer switching declines steadily with an increasing input voltage.



MIX™ Concept. Get the maximum power harvest out of partial load ranges, e.g. on cloudy days, through a clever combination of multiple power stages in each inverter. The power stages in Fronius inverters divide up the work depending on operating hours and only operate as many power stages as required to efficiently process available power from the PV array.

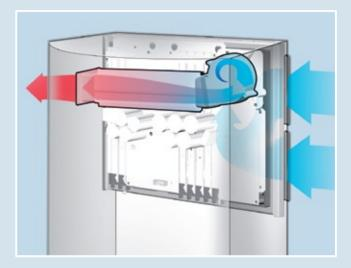
Module Manager™. The Module Manager™ keeps all Fronius IG Inverters at the maximum power point (MPP) with fast and exact MPP tracking, ensuring that you get the most power out of each ray of sunlight. This is especially important for amorphous modules whose MPP can be more challenging to track.

Market Leader. With a 96.2% peak efficiency, the Fronius IG Plus inverter has the highest efficiency among high frequency inverters.

Highest Reliability

The Fronius development team has tested every detail of the design, ensuring that the Fronius IG Plus line of inverters will provide exceptional performance under all conditions.

Smart Ventilation Design. Disruptive ambient factors such as biological infestations, dust, moisture, or coastal salt air stay outside the new Fronius IG Plus Inverters away from the circuitry. How: Cool air is drawn in through a filter screen on the back of the inverter and routed through a closed channel over the heat sink. This prevents contact between outside air



and the circuit boards while cooling the inverter components ensuring the inverter operates consistently. All circuit boards are also dipped in Conformal coating to provide an added measure of protection.

Failsafe. You can rely on Fronius inverters. In the rare event that a power stage fails, the others will continue to operate. Once the replacement power stage is delivered, it can be quickly and easily replaced by a service technician, without having to dismantle the entire inverter. The wiring box, including all cabling, configurations and data (such as kWh production) remains on the wall, while your service technician removes two screws, exchanges the power module, and within five minutes the inverter is repaired.

Longlasting Durability. The MIX™ concept increases the lifespan of the inverter. While several power stages divide up the operating hours, the new ventilation design keeps them cool, improving efficiency and lifespan. To ensure unsurpassed performance and long life, Fronius only uses the highest quality name brand components available in this new generation of inverters.

The first universal inverter

Versatility as a basic principle: The Fronius IG Plus works well with all PV modules and is suitable for all system sizes.

Compatible with all module configurations. The Fronius IG Plus works optimally with all module types, including amorphous modules. The Fronius IG Plus works well with all module types because of its wide input voltage range, galvanic isolation, field programmable grounding option, and its precise MPP tracking feature.

Grounding selectable on site. Decide on site what type of grounding is required as the Fronius IG Plus is field programmable for either positive or negative module grounding.

Designed for indoor and outdoor installations. All Fronius IG Plus inverters have a robust, well-designed aluminum housing. UV-resistance and corrosion-protection enable them to be used either indoors or outdoors. Fronius is proud to be one of the only inverters tested and approved to operate at 50°C.

Field programmable AC output voltage. The Fronius IG Plus inverter line from 3.0 to 11.4 kW is field programmable to 208, 240 or 277 volts (Fronius IG Plus 12.0 kW only available in 277 volts), eliminating the need to install different inverter models to accommodate three-phase installations.

Universal product design. The functional principle is identical in the entire Fronius IG Plus inverter family. This means that if you are familiar with any of the Fronius IG Plus inverters, you can also operate and service all other inverters.







Integrated DC disconnect. No external DC disconnect installation or cabling is necessary. The Fronius IG Plus comes complete with an approved, built-in, lockable and load breakable DC Disconnect.

The new power plug system. The connection area and power stages are installed separately from each other. Very easy, and extremely safe: The connection area is attached to the wall as normal. Then the power stage is simply plugged in. The power plug connects both parts into one secure unit. If service is required, the connection area remains on the wall, maintaining all settings and configurations.



_
-
\sim
_
C
2008 ac01
~
0
_
-
=
-
2850 v01
10
-
α
C
Œ
_
=
_
9000
_
4
_

INPUT DATA	Fronius IG Plus	3.0-1 _{UNI}	3.8-1 _{UNI}	5.0-1 _{UNI}	6.0-1 _{UNI}	7.5-1 _{UNI}	10.0-1 _{UNI}	11.4-1 _{UNI}	11.4-3 _{Delta}	12.0-3 _{WYE27}		
Recommended PV-P	Power (Wp)	2500-3450	3200-4400	4250-5750	5100-6900	6350-8600	8500-11500	9700-13100	9700-13100	10200-13800		
MPPT-Voltage Range	9					230 500 V						
Max. Input Voltage (a	at 1000 W/m²											
14°F (-10°C) in open circu	uit operation)					600 V						
Nominal Input Currer	nt	8.3 A	10.5 A	13.8 A	16.6 A	20.7 A	27.6 A	31.4 A	31.4 A	33.1 A		
Max. usable Input Cu	urrent	14.0 A	17.8 A	23.4 A	28.1 A	35.1 A	46.7 A	53.3 A	53.3 A	56.1 A		
Admissible conducto	or size (DC)	•				No. 14 - 6 AWG	ì					
OUTPUT DATA	Fronius IG Plus	3.0-1 _{UNI}	3.8-1 _{UNI}	5.0-1 _{UNI}	6.0-1 _{UNI}	7.5-1 _{UNI}	10.0-1 _{UNI}	11.4-1 _{UNI}	11.4-3 Delta	12.0-3 _{WYE27}		
Nominal output powe	er (P _{AC nom})	3000 W	3800 W	5000 W	6000 W	7500 W	9995 W	11400 W	11400 W	12000 W		
Max. continuous out	put power											
104°F (40°C) 208 V /	240 V / 277 V	3000 W	3800 W	5000 W	6000 W	7500 W	9995 W	11400 W	11400 W	12000 W		
Nominal AC output v	oltage			208	3 V / 240 V / 27	7 V			208 V / 240 V	277 V		
Operating AC voltage	range 208 V				183 -	- 229 V (-12 / +1	10 %)					
(default)	240 V	211 - 264 V (-12 / +10 %)										
	277 V				244 -	- 305 V (-12 / +1	10 %)					
Nominal output curre	ent 208 V	14.4 A	18.3 A	24.0 A	28.8 A	36.1 A	48.1 A	54.8 A	31.6 A*	n.a.		
	240 V	12.5 A	15.8 A	20.8 A	25.0 A	31.3 A	41.7 A	47.5 A	27.4 A*	n.a.		
	277 V	10.8 A	13.7 A	18.1 A	21.7 A	27.1 A	36.1 A	41.2 A	n.a.	14.4 A*		
Max. output current	208 V	16.4 A	18.5 A	27.3 A	32.8 A	37.0 A	54.6 A	55.5 A	32.0 A*	n.a.		
	240 V	14.2 A	14.4 A	23.7 A	28.4 A	35.5 A	47.4 A	54.0 A	31.2 A*	n.a.		
	277 V	12.3 A	15.6 A	20.5 A	24.6 A	30.7 A	40.9 A	46.7 A	n.a.	16.4 A*		
Admissible conducto	or size (AC)					No. 14 - 4 AWG	ì					
Max. continuous utili	ity back feed currer	nt				0 A						
Nominal output frequency 60 Hz												
Operating frequency range 59.3 - 60.5 Hz												
Total harmonic distortion <3 %												
Power factor						1						
GENERAL DATA	Fronius IG Plus	3.0-1 _{UNI}	3.8-1 _{UNI}	5.0-1 _{UNI}	6.0-1 _{UNI}	7.5-1 _{UNI}	10.0-1 _{UNI}	11.4-1 _{UNI}	11.4-3 _{Delta}	12.0-3 _{WYE27}		
Max. Efficiency		1				96.2 %			T			
CEC Efficiency	208 V	95.0 %	95.0 %	95.5 %	95.5 %	95.0 %	95.0 %	95.5 %	95.5 %	n.a.		
	240 V	95.5 %	95.5 %	95.5 %	96.0 %	95.5 %	95.5 %	96.0 %	96.0 %	n.a.		
	277 V	95.5 %	95.5 %	96.0 %	96.0 %	96.0 %	96.0 %	96.0 %	n.a.	96.0 %		
Consumption in stan	dby (night)	T				< 1 W						
Consumption during operation 8 W				15 W		22 W						
Cooling		Controlled forced ventilation, variable fan speed										
Enclosure Type						NEMA 3R						
, ,		17.1 x 24.	4.8 x 9.6 in. 17.1 x 36.4 x 9.6 in.			17.1 x 48.1 x 9.6 in.						
		31 lbs. (14 kg)		57 lbs. (26 kg)			82 lbs. (37 kg)					
	Wiring Compartment Weight 24 lbs. (11 kg)				26 lbs. (12 kg) 26 lbs. (12 kg)							
nverter Weight	Weight				4	122°F (-20 +	50°C)					
nverter Weight						•						
nverter Weight Wiring Compartment Admissible ambient			5, IEEE 1547-20	03, IEEE 1547.1		•		Article 690, C22	2. 2 No. 107.1-0	1 (Sept. 2001		
nverter Weight Wiring Compartment			5, IEEE 1547-20	03, IEEE 1547.1		2.41, FCC Part	15 A& B, NEC /	,	2. 2 No. 107.1-0			



DC reverse polarity protection

Over temperature



Internal diode
Internal; in accordance with UL 1741-2005, IEEE 1547-2003 and NEC

Output power derating / active cooling